

**HINGES** 







# **SYMBOLS AND FINISHES LEGEND**

#### **SYMBOLS**



= SHELF SAFELY LOCKED DURING TRANSPORTATION AND AT HOME.



= ANTI-TURNOVER LOCKING SYSTEM



= NORMS / PATENTS



= PHILLIPS / POZIDRIV



= NEWTON



= PART.NO



= HEXAGONAL SOCKET



= FRICTION



= PCS. PER PACKAGE



= BLADE SLOT



= AUTOMATIC





= COMBI SLOT



= DROP DOWN



= CAPACITY LOADING



= COUNTERSUNK HEAD



= STANDARD HINGE



= WOOD / GLASS THICKNESS



= PAN HEAD





= HOLE DIAMETER



= FLANGE HEAD



= KIMANA HINGE



= DIAMETER



= FLAT HEAD



= FLAP HINGE



= LENGTH



= TRILOBULAR SCREW



= WITH SPRING



= HEIGHT



= SELF-TAPPING SCREW



= WITHOUT SPRING



= RIGHT VERSION



= EURO THREAD



= REVERSED SPRING



= LEFT VERSION



= METRIC THREAD



= SETTING CODE



= PRE-INSERTED SCREW



= FOR ROUND TUBE



= PCS. PER PAD



 PRE-INSERTED SCREW AND SPREADING BUSH



= FOR OVAL TUBE



= CUT ON REQUEST



= WITH BUFFER



= WITH FLANGE



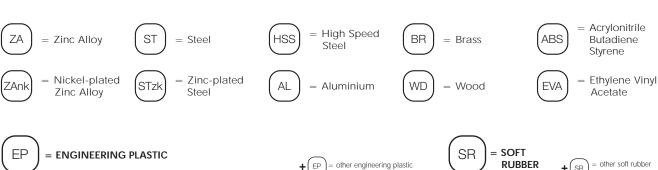
= SELF ADHESIVE

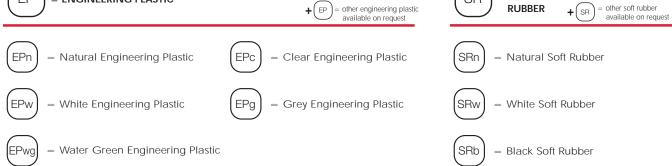


= WITH MAGNET

NOTE: Printing errors and omissions may exist despite our best efforts to ensure accurancy. We reserve the right to alter specifications without notice.

### **MATERIALS**





FINISHES	+ OTHER FINISHES AVAILABLE ON REQUEST

PART. NO	FINISHES	PART. NO	FINISHES	PART. NO	FINISHES
AA	Natural	IJ	Light Grey	RO	Red
AB	White	IL	Grey 20	PZ	Beech
AC	Opal White	IN	Grey met. 26	QB	Walnut
AE	White 9010	JB	Bright Aluminium	QA	Maple
AK	Champagne	JC	Aluminium - Chrome	UT	T-Met 9007
AL	Ivory	JD	Matt Aluminium	UZ	T-Met
EA	Black	JE	Satin-finished Aluminium	WA	Bronzed
EB	Glossy Black	JF	Aluminium - Brass	WI	Burnished
EC	Matt Black	JG	Aluminium 5	XD	Satin-finished Steel
EE	Anthracite	JL	Aluminium PE 11	YA	Nickel-plated
EW	Grey 9007	JM	Aluminium RAL 9006	YB	Bright Nickel-plated
FU	Gunmetal	KA	Chrome	YC	Matt Nickel-plated
FV	Gunmetal V52	КВ	Bright Chrome	YD	Satin-finished Nickel-plated
GR	Raw	КС	Matt Chrome	YQ	Black Nickel
НА	Brass-Plated	MA	Brown	<b>Z</b> 9	Black Zinc
нн	Tropicalized	МВ	Light Brown 1	ZA	Zinc alloy
HL	Raw Brass	NN	Metallic Beige	ZN	Zinc-plated
нх	Graphite	NO	Beige	ZQ	Bright Gold
IA	Grey	ОА	Oak	ZY	Titanum
IB	Metallic Grey	OZ	Ash	ZZ	Clear
IF	Middle Grey	PA	Light Ash	00	Insignificant finish





#### **KIMANA**

KIMANA is the new hinge conceived by Italiana Ferramenta to open and close flap and drop-down doors. Provided with a unique and exclusive movement, it allows to open cabinet doors in column, even when the cabinet bottom lies upon another panel or the cabinet top is surmounted by a decorative/lighting panel. The small dimensions (Ø 26mm boring for both the door and the bottom), the minimalistic and elegant design contribute to make KIMANA not only a functional hinge, but also a product unique in its genre. The fixing screws are perpendicular, thus making KIMANA suitable for perfect positioning, as well as for aluminium profiles. KIMANA can be easily adjusted through the screws (PZ2) which are hidden underneath the cover. Various door and cabinet thickness-combinations can be solutioned either by carrying out the adjustments of the KIMANA or by plaing adapters under the hinge clip so that the ideal movement and alignment of the door are guaranteed.

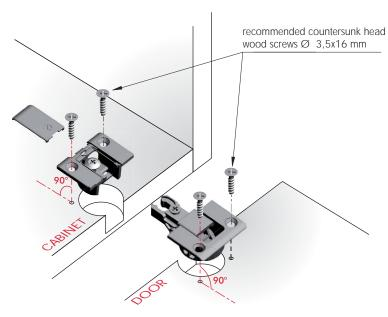


GOOD DESIGN AWARD, 2012

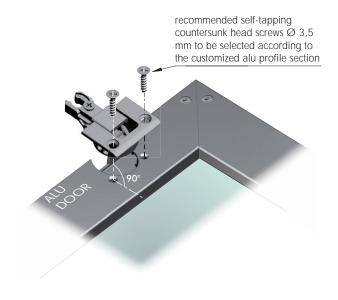
#### PAT. PENDING **REGISTERED DESIGN**



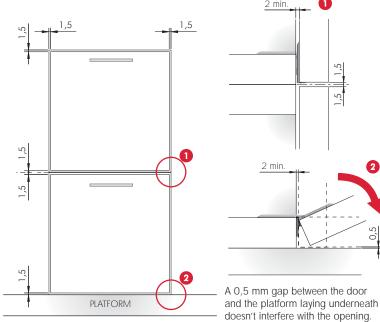
#### INSTALLATION ON UNIT WITH SOLID DOOR (Application shown for minimum thickness 18 mm)



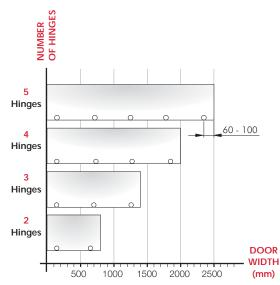
#### INSTALLATION ON UNIT WITH ALUMINIUM DOOR (Application shown for minimum thickness 18 mm)



#### CASES WHERE TO USE KIMANA



#### RECOMMENDED NUMBER OF KIMANA PER DOOR

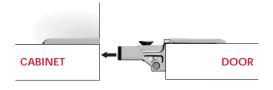


Due to various factors, the quantities stated in the chart are indicative.



# KIMANA

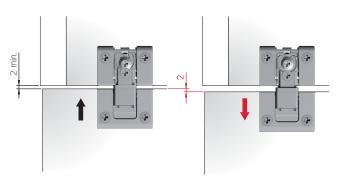
#### DOOR INSTALLATION





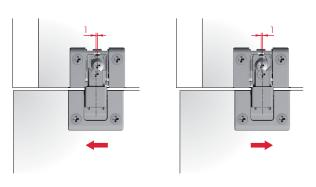
#### IN-DEPTH ADJUSTMENT 0+2 mm



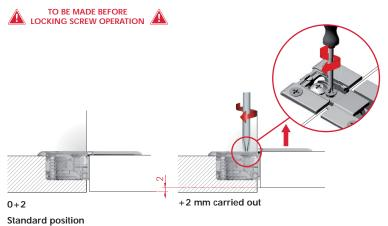


#### LATERAL ADJUSTMENT 0±1 mm

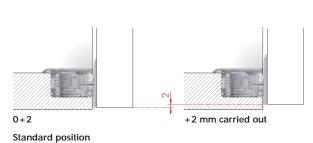




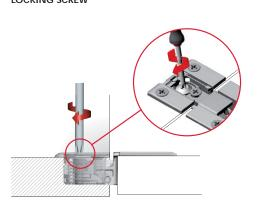
### VERTICAL ADJUSTMENT 0+2 mm - DOOR OPEN



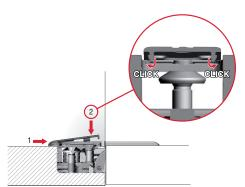
#### VERTICAL ADJUSTMENT 0+2 mm - DOOR CLOSED



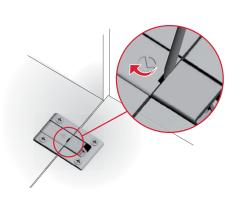
LOCKING SCREW



COVER CAP INSERTION

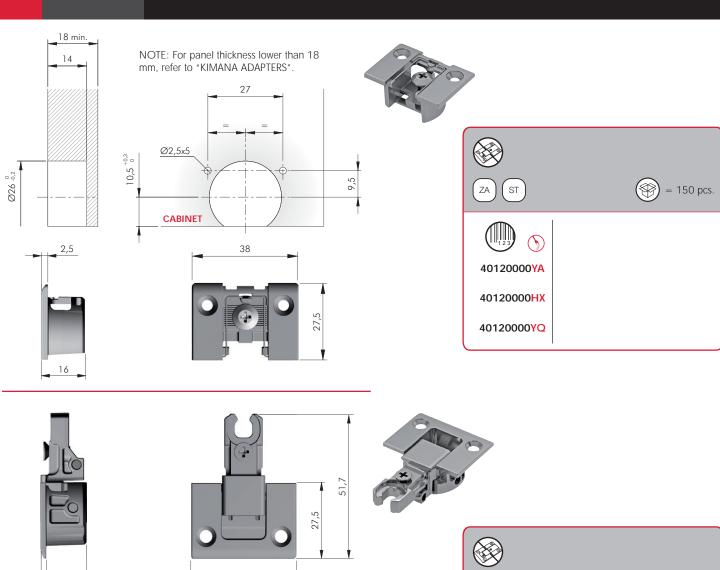


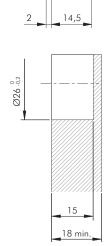
COVER CAP REMOVAL

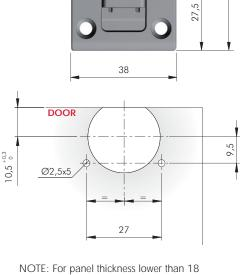


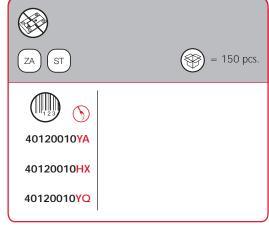








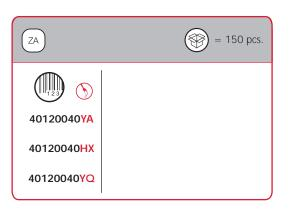






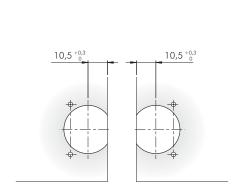
mm, refer to "KIMANA ADAPTERS"

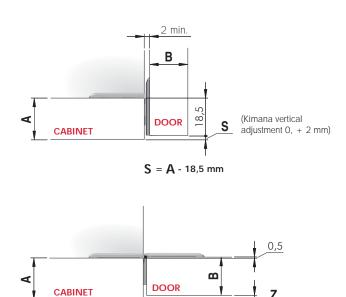






#### STANDARD CONDITION

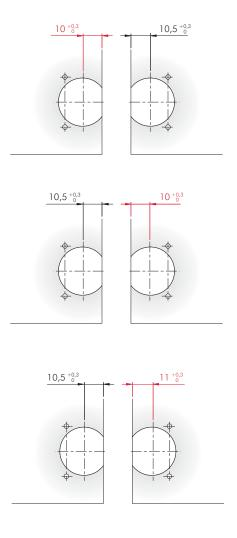


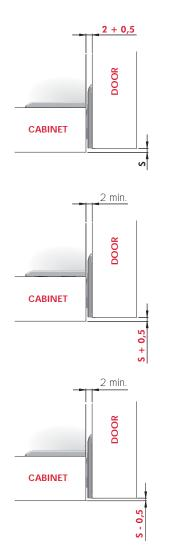


KIMANA

Z = (A + 0.5 mm)

#### SPECIAL DRILLING PLAN TO MANAGE OVERLAY AND GAP BETWEEN DOOR AND CABINET

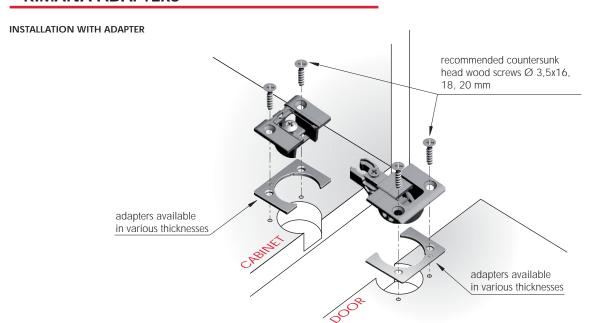


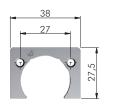






### KIMANA ADAPTERS

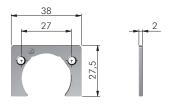




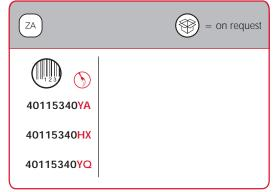


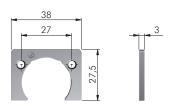












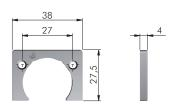






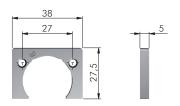








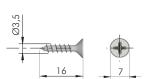




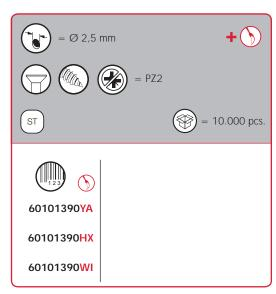




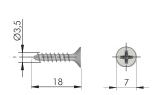
### FIXING ACCESSORY FOR BOTH KIMANA AND ADAPTERS PART NO. 40115320



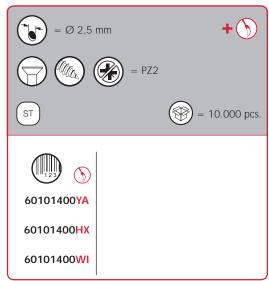




### FIXING ACCESSORY FOR KIMANA ADAPTERS PART NO. 40115340 - 40115360







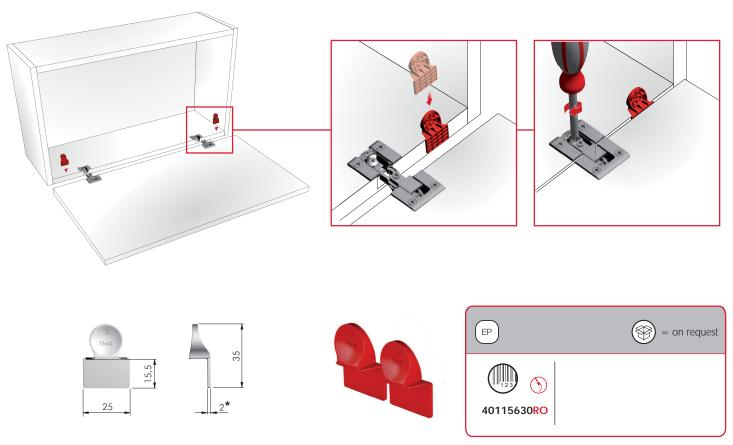




### FIXING ACCESSORY FOR KIMANA ADAPTER PART NO. 40115400 - 40115440



### DOOR ALIGNMENT SPACER FOR KIMANA HINGES



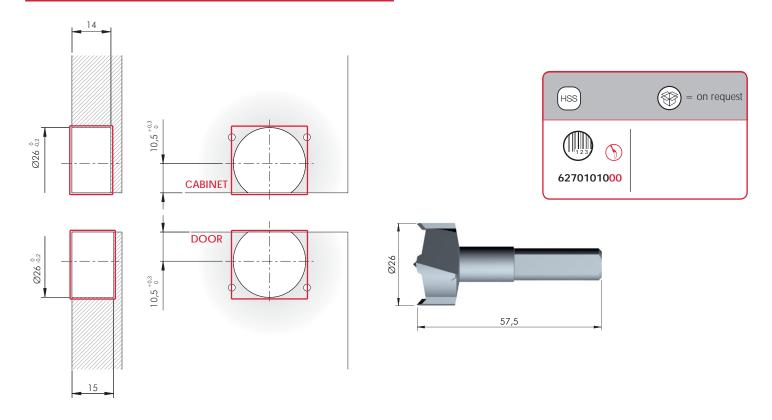
2 pcs featured in each polybag.

<sup>\*</sup> For non-standard drilling plans 1,5, 2,5, 3 and 4 mm spacers are also available.



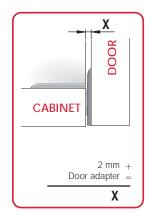


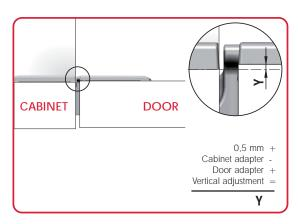
### **DRILL BIT FOR KIMANA**

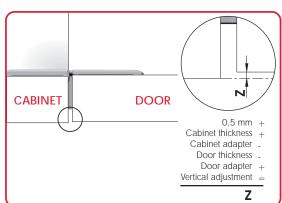






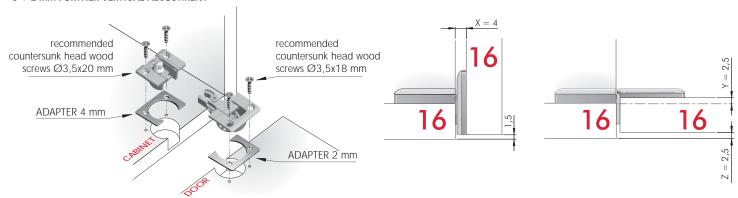






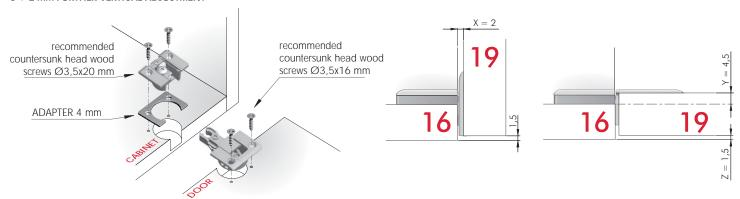
#### CABINET 16 mm WITH ADAPTER 4 mm THICK - DOOR 16 mm WITH ADAPTER 2 mm THICK

#### 0 + 2 mm FURTHER VERTICAL ADJUSTMENT



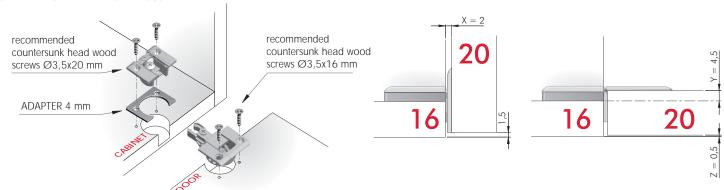
#### CABINET 16 mm WITH ADAPTER 4 mm THICK - DOOR 19 mm WITHOUT ADAPTER

#### 0 + 2 mm FURTHER VERTICAL ADJUSTMENT



#### CABINET 16 mm WITH ADAPTER 4 mm THICK - DOOR 20 mm WITHOUT ADAPTER

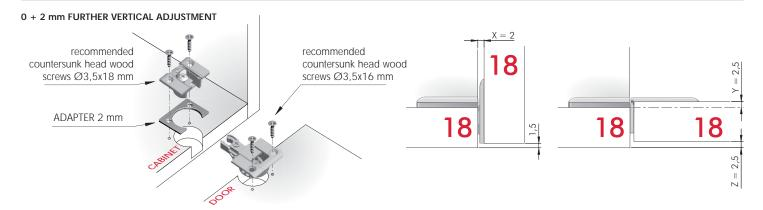
#### 0 + 2 mm FURTHER VERTICAL ADJUSTMENT



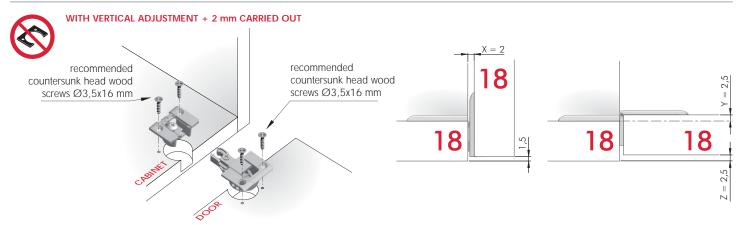




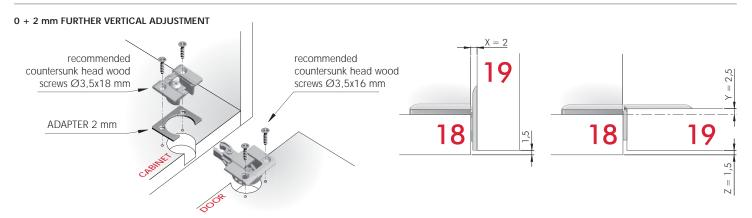
#### CABINET 18 mm WITH ADAPTER 2 mm THICK - DOOR 18 mm WITHOUT ADAPTER



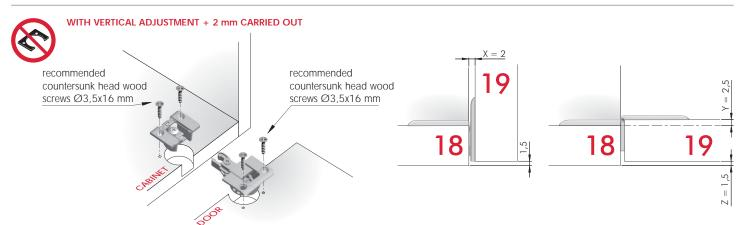
#### CABINET 18 mm WITHOUT ADAPTER - DOOR 18 mm WITHOUT ADAPTER



#### CABINET 18 mm WITH ADAPTER 2 mm THICK - DOOR 19 mm WITHOUT ADAPTER



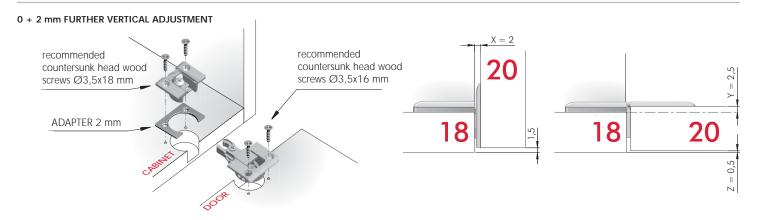
#### CABINET 18 mm WITHOUT ADAPTER - DOOR 19 mm WITHOUT ADAPTER



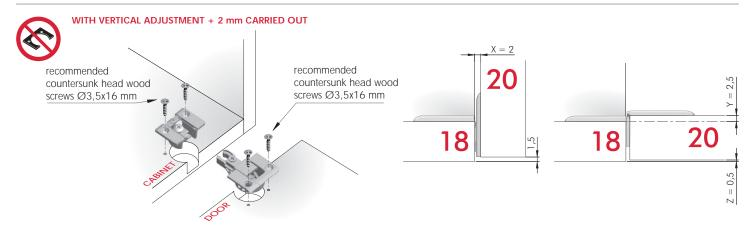




#### CABINET 18 mm WITH ADAPTER 2 mm THICK - DOOR 20 mm WITHOUT ADAPTER



#### CABINET 18 mm WITHOUT ADAPTER - DOOR 20 mm WITHOUT ADAPTER



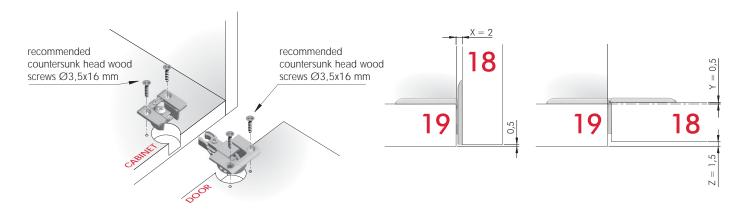
#### CABINET 19 mm WITHOUT ADAPTER - DOOR 16 mm WITH ADAPTER 2 mm THICK

# 

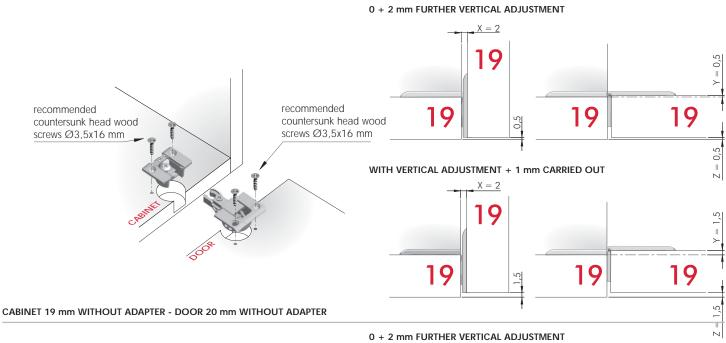


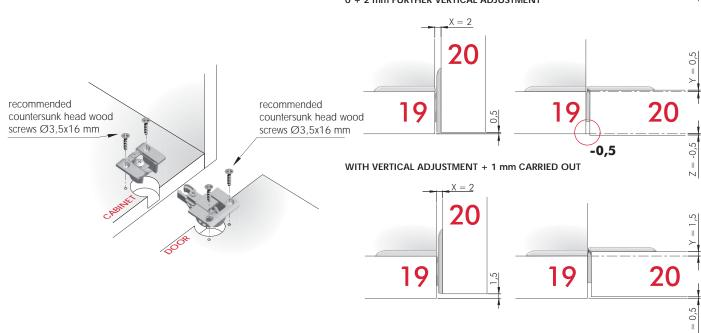


#### CABINET 19 mm WITHOUT ADAPTER - DOOR 18 mm WITHOUT ADAPTER



#### CABINET 19 mm WITHOUT ADAPTER - DOOR 19 mm WITHOUT ADAPTER



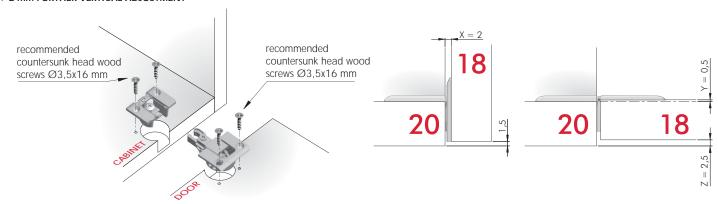






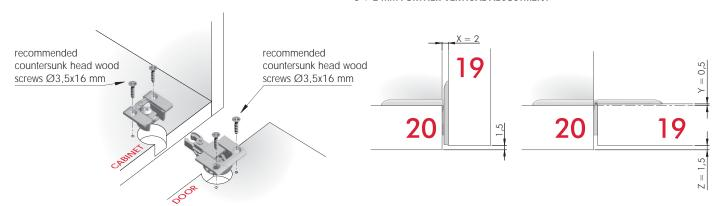
#### CABINET 20 mm WITHOUT ADAPTER - DOOR 18 mm WITHOUT ADAPTER

#### 0 + 2 mm FURTHER VERTICAL ADJUSTMENT



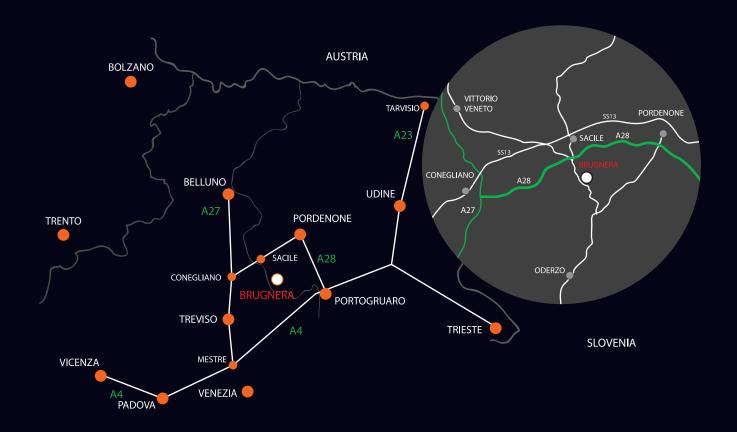
#### CABINET 20 mm WITHOUT ADAPTER - DOOR 19 mm WITHOUT ADAPTER

#### 0 + 2 mm Further Vertical Adjustment



#### CABINET 20 mm WITHOUT ADAPTER - DOOR 20 mm WITHOUT ADAPTER

## 





www.italianaferramenta.com